# **Kensal Canalside**

Date: 17.06.19

#### **Users**

Total visits

4,392

visits to the project

**Onboarding** 

6%

of users that engaged on the project

**Sharing** 

2

shares on social media

Average time

1:22 min

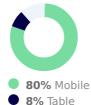
spent in the app by each user

Users



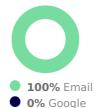
84% New users16% Returning users

Devices

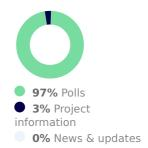


12% Desktop

Sign up



Time breakdown



#### **Polls**

**Engagement** 

6,807

questions answered by **922 unique users** 

Total

6 polls

consisting of **33** questions and facts

**Answering time** 

2:18 min

average time user spends answering a poll

**Bounce rate** 

14%

of users in average don't finish the poll

# **Poll effectiveness**

93% Access & Transport
4 questions, 2 facts
196 users started and 182 completed

88% Employment
5 questions, 0 facts
159 users started and 140 completed

85% Homes
4 questions, 1 facts
471 users started and 401 completed

79% General
5 questions, 1 facts
374 users started and 296 completed

86% Community Uses
4 questions, 2 facts
304 users started and 262 completed

91% Heritage & Outdoors
4 questions, 1 facts
166 users started and 151 completed

#### **Charities**

**5085** total points collected.

 $45\% \stackrel{\textbf{Dalgarno Community Centre}}{_{2297 \; points}}$ 

36% Epic CIC 1850 points

 $18\%^{\rm SPID\ Theatre}_{\rm 938\ points}$ 

# **Poll: Access & Transport**

We want to ensure that any development is really well connected to the rest of the borough and wider London.



### Rank in order of importance from a community perspective

189 people answered this question

#### **Highest priority**

**Lowest priority** 

Improved pedestrian access

Bridge over the railway line

Bridge over the canal

Improved vehicle access

## What percentage of your travel do you undertake via:

186 people answered this question



#### How do you feel about the current pedestrian access on site?

187 people answered this question

















29.56%

# How do you currently travel to the superstore?

188 people answered this question



Walking 49% 92 voted



Car/Motorbike 24% 46 voted



Public transport 20% 38 voted



Cycling 6% 12 voted

We'd love to know what other community uses you think the area is in need of. Let us know in the feedback section!



# **Poll: Employment**

## Do you live, work or live and work locally?

157 people answered this question



**Live 55%** 86 voted



Live and work 29% 46 voted



Neither 11% 17 voted



Work
5% 8 voted

#### Which industry best reflects the local job market/economy?

148 people answered this question



Service 39% 57 voted



**Other 32%** 48 voted



Creative 20% 29 voted



**Technology 9%** 14 voted

#### What is most important to businesses in the local area?

140 people answered this question

#### **Highest priority**

**Lowest priority** 

Affordable workspace

Local services and facilities

Local public transport links

Local business community

### What type of space do you work in?

139 people answered this question



Traditional office 35% 48 voted



Other 33% 46 voted



Home 24% 33 voted



Shared co-working space
9% 12 voted

### What could the development do to support the local industry?

139 people answered this question



Job opportunities 60% 84 voted



New workspace 24% 34 voted



Service training 11% 15 voted



**Business support 4%** 6 voted

#### **Poll: Homes**

#### What is most important to you for the new homes on site?

438 people answered this question

**Highest priority** 

**Lowest priority** 

Affordable housing numbers

Social housing numbers

Integrating them into the area

Associated service provision

### What is most important to you for the area around your home?

451 people answered this question



Shared outside space 36% 161 voted



Local transport links 23% 104 voted



Private outside space
21% 96 voted



Local shops 20% 90 voted

## How do you feel about the delivery of over 3,500 new homes?

441 people answered this question

















58.68%

#### What are your main concerns regarding new homes on site?

431 people answered this question

#### **Highest priority**

**Lowest priority** 

Traffic congestion

Impact on local school places

**Height of buildings** 

Gentrification

We'd like to know what other questions and concerns you have about delivering new homes.



#### **Poll: General**

# How do you feel about the existing local area?

365 people answered this question

















50.17%

# What is the best thing about living/working in this area?

331 people answered this question



Access to canal 36% 120 voted



Culture & Carnival 22% 74 voted



Proximity to superstore
22% 73 voted



Sense of community 19% 64 voted

### Which of these are most in need of improvements in the area?

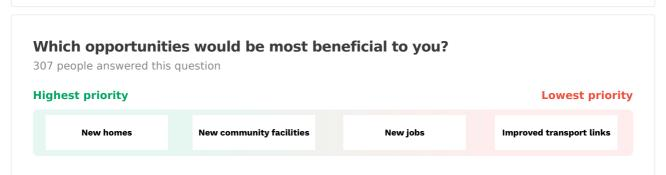
318 people answered this question

#### **Highest priority**

**Lowest priority** 

Crime levels Pollution levels Transport Retail provision





We'd love to know what other community uses you think the area is in need of. Let us know in the feedback section!



# **Poll: Community Uses**

We want to hear your thoughts on the community facilities in and around Kensal Canalside.

### How do you feel about current community facility provisions?

296 people answered this question

















## Which community services would you prioritise for the area?

279 people answered this question

#### **Highest priority**

Lowest priority

Sport & leisure

School & education

Arts & culture

Healthcare

### Which of these facilities do you use most in the area?

274 people answered this question

#### **Highest priority**

Lowest priority

Supermarket

Community halls/ centres

Children's outside play space

Libraries

#### Which of these facilities is the local area most in need of?

272 people answered this question



**Other 40%** 108 voted



Children's outside areas 28% 75 voted



Community halls/centres 21% 57 voted



**Libraries 12%** 32 voted

We'd love to know what other community uses you think the area is in need of. Let us know in the feedback section!



# **Poll: Heritage & Outdoors**

# Which of these areas do you use most for leisure?

166 people answered this question



Canal and towpath 52% 86 voted



Scrubs
25% 42 voted



Emslie Horniman's park
13% 21 voted



Kensal Green Cemetery 10% 17 voted

## How do you tend to use the canalside?

155 people answered this question

#### **Highest priority**

**Lowest priority** 

Exercising	Socialising	Commuting	Boating
------------	-------------	-----------	---------

### How do you feel about the canal in its current from?

156 people answered this question

















42.44%

There are many heritage assets that are local to the site including Kensal house which is a Grade II\* listed building and the cemetery which is a Grade I historic park & garden.

# Have you visited the cemetery for leisure before?

157 people answered this question



**Yes 52%** 82 voted



**No 48%** 75 voted